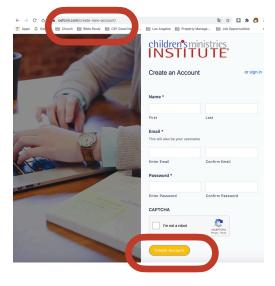
HOW TO CREATE YOUR CMI ACCOUNT

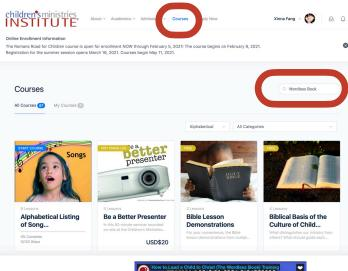


Step 1: Go to <u>cefcmi.com</u> Click on Sign Up Fill out the form and Create Account

Step 2: Sign In to your CMI account Step 2: Step 2

STEP 3: Find the search box . . .



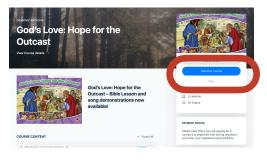


STEP 4: Search for THE WORDLESS BOOK TRAINING

- Take This Course
- Watch the videos in Seminar Presentation Part 1 and Part 2
- How to Lead a Child to Christ (The Wordless Book) Training (40 minutes)
- Wordless Book Demonstration (15 minutes)







STEP 5: Search for God's Love: HOPE FOR THE OUTCAST

Take This Course

Watch the videos in Counseling Demonstration (11 minutes)



WORDLESS BOOK TRAINING NOTES

http://cefsgv.org/training/wbt

1.	Introd	uction – (1:30)			
	a.				
	b.				
	с.				
2.			Scripture:		
	a.				
		the second s		-	
2					
3.					
			in:		
	с.				
	e.	Link Sentence:			
4.	Red Pa	ge Symbolizes(1	.1:15)	Scriptures:	
	a.				
5		Clean Page Symbolizes(16:05)			
	a.				
	b.				
	с.				
	d.				
		Invitation Vers			
	f.			ions do you need to a	ask the child after explaining the
		condition/pror	nise verse John 1:12?		
		i			?
		ii			?
		iii. "No" -	What should you do?)	
		iv. "Yes" -	- What should you do?	?	
	g.	Review Questi	ons:		
	0	i. Gold			?
					?
					?
		iv. Clean			2
	h.		ell God with his/her o	wn words (20.30)	·
	n.				
		III			
		ASSURANCEO	 SALVATION from the 	Bible – What Ouesti	on can you ask the Child? (21:40)
	i.	ASSONANCE		bible What Quest	-
	i.	i		bible What Quest	?
	i.	i ii			
	i.	i ii iii. 2 Prom	ise verses	&	······································
	i. j.	i ii iii. 2 Prom	ise verses	&	······································
	j.	i ii iii. 2 Prom Link Statement	ise verses	&	······································
	j. Green	i ii iii. 2 Prom Link Statement Page Symbolizes	ise verses : (25:55) : (33:35)	&	
	j. Green G	i ii. 2 Prom Link Statement Page Symbolizes R	ise verses : (25:55) : (33:35)	&&	······································